

All In One

The most compact, modular fieldbusindependent I/O system for decentralized automation.

Fine modularity and fieldbusindependence are hallmarks of the WAGO-I/O-SYSTEM, which boasts worldwide approvals for a diverse range of applications. During development, great care was taken to ensure the system could account for all the requirements placed on decentralized fieldbus systems. Optimized for industrial and building automation, the WAGO-I/O-SYSTEM offers high integration density with an unbeatable price/performance ratio.

- Modular construction:
 Digital, analog and specialty modules can be combined in virtually any manner within a node
- Freely programmable: Comprehensive programming possibilities in compliance with IEC 61131-3


- Supports all common fieldbus systems
- Safety approvals
- Easy integration of specialty functions, such as safety modules, Exi, vibration analysis and motor controls
- Multiple radio technology modules

Company Profile

WAGO was founded in 1951 with the development of Spring Pressure Connection Technology – the alternative to traditional screw-type connections. Incorrect assembly and poor maintenance can have catastrophic consequences for screw-type connections: loose contacts, short-circuits and shocks. These are unacceptable risks that WAGO has countered for more than 50 years with quality-assured and cost-reducing components. We have not wavered from this course, and have grown Spring Pressure Connection Technology into an international standard.

400+ analog, digital and specialty I/O modules, as well as a successful line of programmable controller products.

With more than 4,800 dedicated professionals in 32 locations worldwide, WAGO can provide superior product availability and support.





When selecting a fieldbus system, consider the following four attributes the WAGO-I/O-SYSTEM offers that can help achieve your automation goals and give you a competitive advantage:

Flexible I/O Structure

The WAGO-I/O-SYSTEM is engineered to be a very flexible platform that delivers exactly what the applications require in one of the smallest packages available, providing extraordinary value.

Network Independent

The WAGO-I/O-SYSTEM supports over 16 of the world's most prevalent industrial fieldbus protocols enabling engineers to use the most effective solution for their application or region while making integration with existing systems trouble-free.

Versatile

With a fieldbus-independent design that features fine granularity and modular components, the WAGO-I/O-SYSTEM can be used in extremely diverse applications. The system is optimized for discrete and processoriented systems and offers scalable performance for an unbeatable price/performance ratio.

Compact

The WAGO-I/O-SYSTEM is one of the industry's most compact automation platforms. In competitive markets where costly floor space is a concern, having an automation system with a small footprint can help reduce the cost of the system, giving you an edge.





-I/O-SYSTEM 750



Quality and Reliability

Superior reliability combined with minimal life cycle costs make the WAGO-I/O-SYSTEM the world's leading fieldbus system.

- 100% functional test of all modules
- 100% burn-in test of all modules
- Worldwide approvals
- ISO 9001 certification



Universal, Compact and Economical –

Fieldbus Independent

One of the founding principles behind the WAGO-I/O-SYSTEM is fieldbus independence. As one of the first to bring this concept to industry, we now support 16+ networks. The modularity of the system allows existing WAGO-I/O-SYSTEM nodes to be converted to a different network with a simple change of the bus coupler.

Secure and Reliable Connections

CAGE CLAMP® spring pressure wiring technology offers fast, vibration-proof, and corrosion/ thermal cycling resistant wiring that is maintenance-free. No torque specs required!

Mechanical Connection

I/O modules employ built-in contacts for efficient field power distribution. They also provide data contacts for maintenance-free, internal data transmission – no chassis or jumpers required.



Compact Size

Our patented mechanical design allows for extremely compact I/O nodes. I/O modules can accommodate up to 16 channels in a 1/2" wide housing, while most bus couplers are only 2" wide by 4" deep.

Scalable Performance

Interfaces are available for any size and type of automation task - from distributed I/O nodes or stand-alone control to global networks.

- Controllers 16 bit, 32 bit, and DIN rail mount IPCs for stand-alone distributed, or master control
- Bus couplers standard for high I/O counts and economy for highly distributed applications

Maximum Flexibility

With so many options, a WAGO-I/O-SYSTEM node can be configured to meet the most difficult application requirements.

- Freely mix analog, digital and special function modules in the same node
- Supply modules allow different voltages (e.g. 24 V, 120 V, 230 V) in the same I/O node
- Fine granularity allows optimal use of space
- Gateways to other networks Modbus, AS-Interface, I/O Link, etc.



The Ideal Fieldbus System

Pluggable Connections

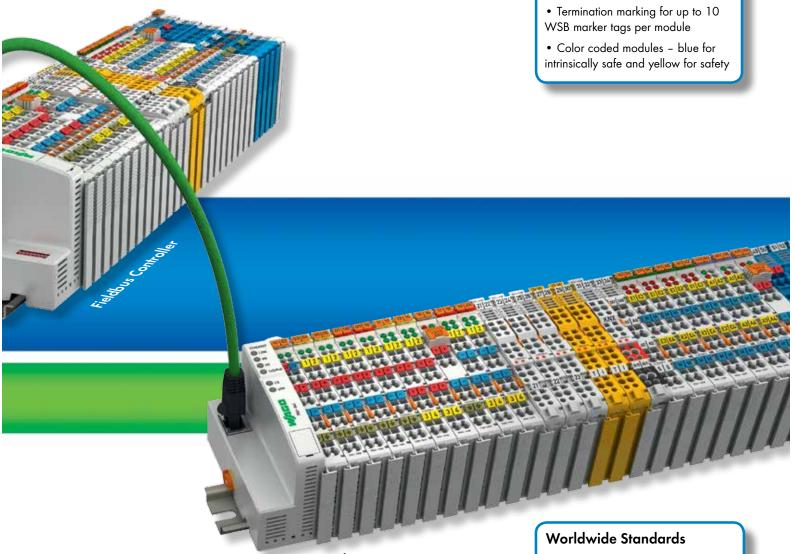
Harness the flexibility of the WAGO-I/O-SYSTEM with 753 Series pluggable connectors.

- Pre-harness I/O connections for plug-and-play wiring
- Built-in test points, tool-less removal, coding/keying, and wire-tie strain relief

Clear Identification

Ample marking and identification.

 Pullout group marker for color identification of module type
 (DI = yellow, DO = red, AI = green, AO = blue, special functions = clear)



Fieldbus Coupler

Extended Temperatures

Some applications are located in harsh environmental conditions. Therefore select modules from the WAGO-I/O-SYSTEM are engineered to be used in temperatures ranging from -20°C to +60°C.

Simple Handling

The chassis free, DIN rail mount design allows for easy installation, expansion, and modification of the I/O node.

The exceptional reliability and quality of WAGO's components provide applications with the highest levels of technical accuracy and safety. The WAGO-I/O-SYSTEM has achieved multiple international certifications.

- Marine certifications (GL, DNV, BV, ABS)
- UL and ATEX hazardous locations
- Intrinsically safe



The WAGO-I/O-SYSTEM

Versatile and flexible more than 400 different 1, 2, 4, 8, 16-channel and

specialty modules available

Digital

2-Channel E

- 5 V, 24 V, 42 V
- 24 V, 42 V, 12 NPN / PNP, 0.2
- 2-Channel D
- NAMUR
- Pulse extension
- Intruder dected
- Up/down cou

4-Channel D

- 24 V DC
- 110 V 230 V
- NPN/PNP

8-Channel D

- 24 V DC
- 5 V 14 V DC
- NPN/PNP
- 16-Channel - 24V DC
- NPN/PNP

Safety Modi

- 4F-DI 8F-DI
- Category 4 in a













Device**Net**...



LONWORKS

CC-Link

CAL

MODBUS/TCP





Supported Fieldbus Systems

- Fieldbus couplers
- Programmable fieldbus controllers

1-Channel Digital Relay Modules

- 440 VAC, 16 A
- Manual operation, bistable, isolated output

2-Channel Digital Output Modules

- 0.5 A/2 A, diagnostics (broken wire/short circuit)
 230 VAC/DC, SSR, 3,0 A, diagnostics

2-Channel Digital Special Modules

- Pulse widths (PWM) output module

4-Channel Digital Output Modules

- 5 V DC
- 24 VDC, 0.5 A
- 120 V/230 VAC, 0.25 A
- NPN/PNP, diagnostics

8-Channel Digital Output Modules

- 5 V 1 4 V DC 24 V DC , 0.5 A NPN/PNP, diagnostics

16-Channel Digital Output Modules

- 24V DC, 0.5A NPN/PNP

Safety Modules (PROFIsafe)

- 4FDI/4FDO (0.5 A, 2.0 A)
- Category 4 in accordance with EN 9541 and SIL 3 IEC 61508

2-Channel Digital Relay Modules

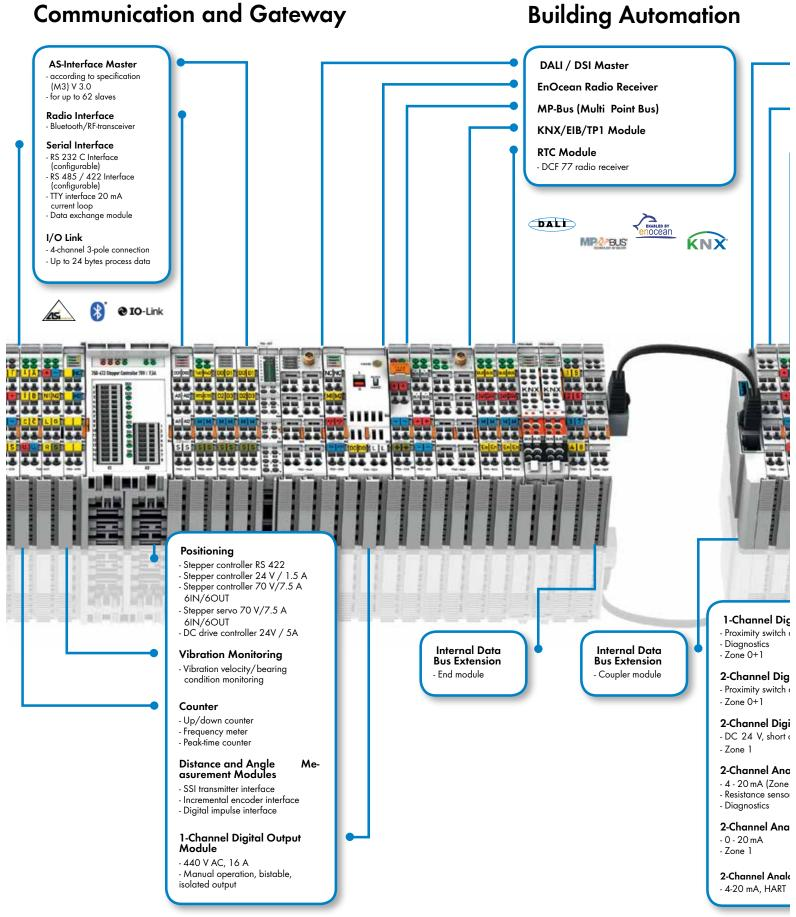
- -0-230 V AC/DC
- 2 make contacts/2 changeover contacts, isolated outputs/non-floating

Digital Output Modules



Input Modules Analog Input Modules Digital Input Modules 1-Channel Analog Input Modules /, 48 V, 60V, 110 V DC - Resistor bridges (strain gauge) 0V, 230VAC 2 ms/3.0 ms filter, diagnostics 2-Channel Analog Input Modules igital Special Modules - Differential-/single-ended input - Measurement input (electrical isolation) - 12/14/16 bits resolution - 0(4) - 20 mA, 0 - 1(5) A AC/DC - 0 - 10 V, ±10 V, 0 - 30 V DC nter, 100 kHz igital Input Modules - Diagnostics **4-Channel Analog Input Modules** - Single-ended input - 0(4) - 20mA - 0 - 10 V, ±10 V igital Input Modules **Analog Special Functions** - HART protocol Digital Input Modules - RTD module (adjustable) - Thermocouple module, diagnostics - Power measurement ules (PROFIsafe) 0.5 A/20 A) accordance with EN 954-1 and SIL 3 IEC 61508 2-Channel Analog Output Modules $-0 - 10 V / \pm 10 V$ -0(4) - 20 mA - 10, 12, 16 bits resolution **4-Channel Analog Output Modules** $-0 - 10 V / \pm 10 V$ -0(4) - 20 mA **Analog Special Functions** -6-18V - 0 - 10 V, 10 mA, diagnostics **Analog Output Modules**





Rotating Asset Technology




System Modules Filter Modules - System and field-side power supply - 24 V DC power supply filter (Surge) **Field-Side Connection Modules** - DC 24 V - DC 0 V Supply Modules - 0 - 230 V AC/DC - Fuse / diagnostics (optional) - 24 DC / 5 - 15 V DC (adjustable) - 24 V DC EXi **Separation Modules** - 24 V DC / 230 V AC EIE AIAS AIAS jital Input Modules according to DIN EN 50227 **End Module** ital Input Modules according to DIN EN 50227 tal Output Modules circuit protected log Input Modules rs (PT100/RTD) (Zone 0+1) log Output Modules og Output Modules Intrinsically Safe Modules EEx [i]



753 Removable Wiring Connectors

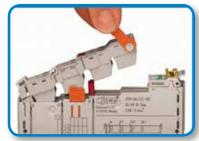
The pluggable connector and the I/O module can be installed and removed without the use of tools



Locate the orange pull-tab on the connector...



Pull toward the front of the connector..



The connector is automatically disengaged

Engineers may find in certain applications that it's advantageous to use removable wiring connectors on I/O modules. The benefits include flexible and time-saving final assembly of the control system. Additionally, module exchange can be performed without disturbing the existing wiring.

WAGO's 753 Series of I/O modules with pluggable connectors is built on the same platform as the 750 Series. 750 and 753 Series modules can be used in the same node for maximum flexibility.

Reliability is of the utmost importance in any control system. That is why the 753 Series offers the benefits of CAGE CLAMP® connections that are vibration-proof and impervious to temperature cycling.



Coding

16 coding possibilities offer additional safety when installing, removing and re-installing connectors



Connect coding pieces together...



Place the coding piece into the I/O module...

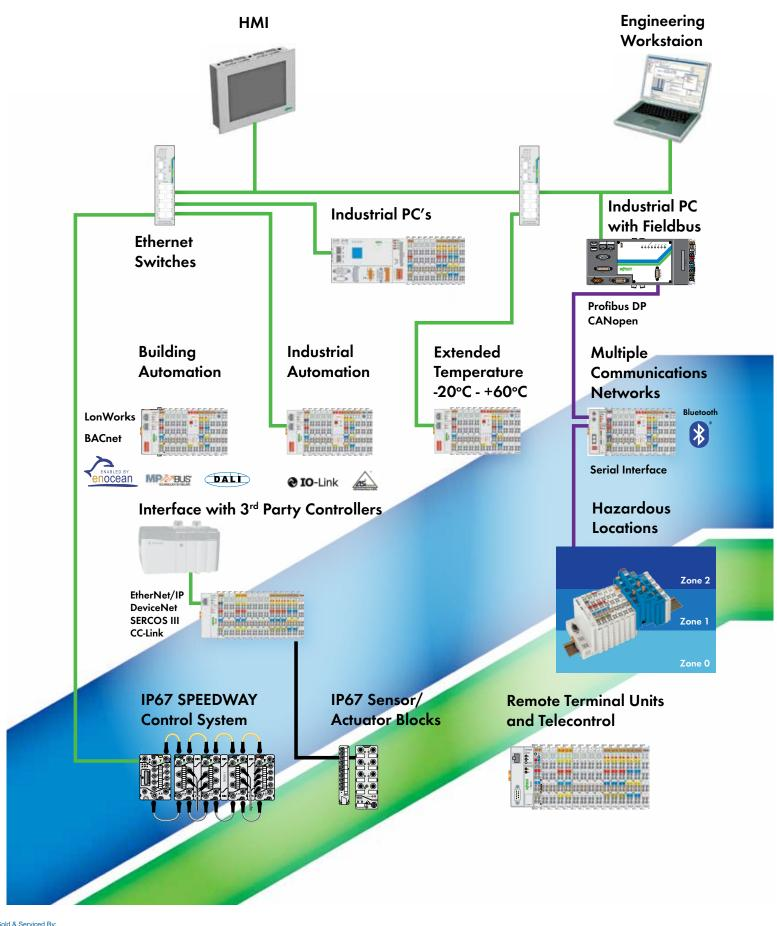


Place the connector into the I/O module




Coded connectors can only fit in the corresponding coded I/O module

WAGO Automation



WAGO-I/O-SYSTEM

for an Extended Temperature Range from -20°C to +60°C



WAGO supports harsh environment applications with a line of WAGO-I/O-SYSTEM products for extended temperatures ranging from -20°C to +60°C. The extended temperature models are based on 750 Series products and offer the same advantages, i.e., compact, fieldbus-independent, CAGE CLAMP® reliability and economical. Key to these extended-temperature products are the selection of board-level components designed for harsh environments and conformal coating of the PCBs.

WAGO's extended temperature system includes: bus couplers, programmable controllers with built-in

fieldbus and SD cards, digital and analog I/O, as well as select specialty modules. These all employ the same housings and programming software as the standard 750 Series platform. Utilizing the same platform for your control and I/O in harsh environments simplifies engineering, minimizes the system's footprint and reduces costs.

With WAGO's fieldbus-independent strategy, you can design automation systems in harsh environments with the fieldbus of your choice. This includes: EtherNet /IP, MODBUS TCP, PROFIBUS, and CANopen,



WAGO-I/O-SYSTEM 750 and 753

for Marine Applications

















Approvals:

ABS (American Bureau of Shipping)

BV (Bureau Veritas)

DNV (Det Norske Veritas)

GL (Germanischer Lloyd)

KR (Korean Register of Shipping)

LR (Lloyd's Rgister)

NKK (Nippon Kaiji Kyokai)

RINA (Registro Italiano Navale)

BSH (Compass proved)





Designing systems for shipboard or offshore automation challenges engineers to find the most efficient, reliable and compact systems for their critical applications. The WAGO-I/O-SYSTEM can help them meet their requirements.

Select bus couplers, programmable controllers and I/O modules are approved for use in marine applications. In fact, WAGO's 750 Series products carry approvals from nine of the leading marine certification agencies. Refer to the WAGO-I/O-SYSTEM Catalog, Volume 3 for a complete listing of marine-certified products.

Real estate on ships and offshore platforms is at a premium, causing designers to continually search for the smallest solutions. The WAGO-I/O-SYSTEM is ideal for these applications, as it is one of the most compact control systems on the market. In fact, it features 16-point digital I/O modules in 12mm-wide housings. Reducing the footprint of control cabinets can be a tremendous cost-saving tactic for marine applications.



WAGO-I/O-SYSTEM

for Hazardous Environments





Many industries such as oil and gas, petrochemical, mining and wastewater have applications located in hazardous locations. The WAGO-I/O-SYSTEM is ideal for these applications. A large majority of couplers, controller and I/O modules are approved for use in UL Class 1, Division 2 and IEC Zone 2/Zone 22 locations.

Intrinsic Safety is a method of ignition protection that can help reduce the time and cost of wiring systems in hazardous locations. The WAGO-I/O-SYSTEM offers Ex i I/O modules specifically designed for this type of protection with intrinsically safe barriers built into the I/O modules. The Ex i modules can be wired to devices located in IEC classified Zone 0 and Zone 1 locations.

Ex i modules can be built up in an intrinsically safe section of a standard 750 Series fieldbus node utilizing an Ex i power supply module. This economical solution enables you to take advantage of all the other benefits of the 750 Series WAGO-I/O-SYSTEM. With this powerful configuration, you can easily connect sensors and actuators located in hazardous areas to your system using the fieldbus you prefer.





WAGO Software Applications to optimize your solutions

WAGO-I/O-PRO CAA Programming Tool

WAGO-I/O-PRO is a programming and visualization tool, allowing users to develop PLC applications for the Programmable Fieldbus Controller of the WAGO-I/O-SYSTEM 750 and 753 Series

Visualization

No additional tools are needed to visualize the data within a controller. WAGO-I/O-PRO includes an integrated control and monitoring solution that can directly access variables in the controller.

WAGO-I/O-PRO conforms to IEC 61131-3. This standard defines the requirements fulfilled by a programming system as well as 6 programming languages. For every automation task, the appropriate language can be chosen.

- Ladder diagram
- Functional block diagram
- Structured text
- Sequal function chart
- Instruction list

WAGO-I/O-CHECK

WAGO-I/O-CHECK is an application for varifying proper operation of digital and analog I/O. The software is easy to use and can be connected directly to a controller or networked through a Fieldbus. With WAGO-I/O-CHECK it is possible to display and determine the process data of the bus modules. The field wiring, including all sensors and actuators, can thus be checked before start-up.

