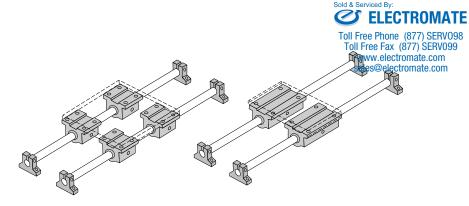
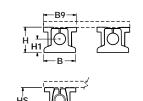
## FluoroNyliner 1VB Linear Guide #5 Corrosive/Contaminated Environments



### INCH

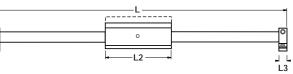




Linear Guide 1VB with Type SB End Support Block

# Double End Supported Linear Guide with 4 Pillow Blocks

Double End Supported Linear Guide with 2 Twin Pillow Blocks



FluoroNyline	FluoroNyliner* Linear Guide 1VB Double End Supported with 4 Pillow Blocks (Dimensions in inches)													
Part Number		Nominal	L1	L3	Н	HS	В	Bb	B9	Pillow	Shaft S	upport		
W/ Type ASB	W/ Type SB	Diameter								Block	Туре	Туре		
Shaft	Shaft										ASB	SB		
Support	Support													
1VB-06-AHO	-	.375	1.31	.56	1.062	-	1.63	-	1.75	FNYBUPB06A-XS	ASB-6-XS	-		
1VB-08-AHO	1VB-08-AJO	.500	1.69	.63	1.562	1.687	2.00	2.00	2.00	FNYBUPB08A-XS	ASB-8-XS	SB-8-XS		
-	1VB-10-AJO	.625	1.94	.69	-	1.875	-	2.50	2.50	FNYBUPB10A-XS	-	SB-10-XS		
1VB-12-AHO	1VB-12-AJO	.750	2.06	.75	2.062	2.187	2.50	2.75	2.75	FNYBUPB12A-XS	ASB-12-XS	SB-12-XS		
1VB-16-AHO	1VB-16-AJO	1.000	2.81	1.00	2.562	2.687	3.25	3.25	3.25	FNYBUPB16A-XS	ASB-16-XS	SB-16-XS		
-	1VB-20-AJO	1.250	3.63	1.13	-	3.250	-	-	4.00	FNYBUPB20A-XS	-	SB-20-XS		
1VB-24-AHO	1VB-24-AJO	1.500	4.00	1.25	3.750	3.750	4.75	4.75	4.75	FNYBUPB24A-XS	ASB-24-XS	SB-24-XS		

FluoroNyliner	FluoroNyliner Linear Guide 1VB Double End Supported with 2 Twin Pillow Blocks (Dimensions in inches													
Part N	Part Number		L2	L3	Н	HS	В	Bb	B9	Max.	Pillow	Shaft S	upport	
W/ Type ASB	W/ Type SB	Dia.								Stroke	Block	Туре	Туре	
Shaft	Shaft									Length		ASB	SB	
Support	Support													
1VB-06-BHO	-	.375	2.75	.56	1.062	-	1.63	_	1.75	L-(3.88)	FNYBUTWN06A-XS	ASB-6-XS	-	
1VB-08-BHO	1VB-08-BJO	.500	3.50	.63	1.562	1.687	2.00	2.00	2.00	L-(4.75)	FNYBUTWN08A-XS	ASB-8-XS	SB-8-XS	
-	1VB-10-BJO	.625	4.00	.69	-	1.875	-	2.50	2.50	L-(5.38)	FNYBUTWN10A-XS	-	SB-10-XS	
1VB-12-BHO	1VB-12-BJO	.750	4.50	.75	2.062	2.187	2.50	2.75	2.75	L-(6.00)	FNYBUTWN12A-XS	ASB-12-XS	SB-12-XS	
1VB-16-BHO	1VB-16-BJO	1.000	6.00	1.00	2.562	2.687	3.25	3.25	3.25	L-(8.00)	FNYBUTWN16A-XS	ASB-16-XS	SB-16-XS	
-	1VB-20-BJO	1.250	7.50	1.13	-	3.250	-	4.00	4.00	L-(9.75)	FNYBUTWN20A-XS	-	SB-20-XS	
1VB-24-BHO	1VB-24-BJO	1.500	9.00	1.25	3.750	3.750	4.75	4.75	4.75	L-(11.50)	FNYBUTWN24A-XS	ASB-24-XS	SB-24-XS	

### Shaft Deflection Note:

Load limit may be below the dynamic load rating due to shaft deflection. Bearings can accommodate up to 1/2° deflection. See Engineering Section (pg 204) for deflection calculations.

Maximum Operating Parameters per Bearing

1 0	1 0
Characteristic	Limit
Liner Temperature Range	-240° C to 288° C (-400° F to 550° F)
Velocity, dry	42.7 m/min. Continuous
Velocity, dry	122 m/min. Intermittent
Velocity, lubricated	122 m/min. Continuous
Pressure	10.35 MPa
PV	21 MPa/m/min

# Linear Guides

### FluoroNyliner\* Linear Guide **1VB Benefits:**

- Requires only one part number to specify entire linear guide.
- Available with 60 Case\* LinearRace\* shaft end support blocks in either light weight aluminum or rigid iron materials.
- Used in end supported applications when spanning or bridging a gap.

FluoroNyliner Linear Guide

FluoroNyliner Linear Guide **Twin Pillow Block Dimensions** 

**Pillow Block Dimensions** 

r J1

### FluoroNyliner Linear Guide **1VB** Components:

- 4 self-aligning FluoroNyliner Bushing bearing pillow blocks or 2 self-aligning FluoroNyliner Bushing bearing twin pillow blocks.
- 2 stainless steel 60 Case LinearRace shafts.
- 4 shaft end support blocks.

#### Specifying a Thomson Linear Guide:

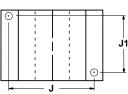
1. Determine the proper system for your load and life requirements. 2. Select the part number. 3. Add the letter "L" followed by the overall length in inches, as a suffix to the part number.

### Part Numbering System



Type of Bearing Block

Type ASB LinearRace Type SB LinearRace Pillow Block Mounting Hole Position for Shaft End Support Block Shaft End Support Block Size .375



View A-A

Self-Aligning Pill	Self-Aligning Pillow Blocks (Dimensions in inches														
Part	Nom.	L1	H9	H8	H5	B9	B7	J	J1		F				
Number	Dia.									Bolt	Hole	lb			
FNYBUPB06A-XS	.375	.131	.94	.500	.19	1.75	1.12	1.44	.88(2)	#6	.16	.13			
FNYBUPB08A-XS	.500	1.69	1.25	.687	.25	2.00	1.38	1.69	1.00	#6	.16	.20			
FNYBUPB10A-XS	.625	1.94	1.63	.875	.28	2.50	1.75	2.125	1.125	#8	.19	.50			
FNYBUPB12A-XS	.750	2.06	1.75	.937	.31	2.75	1.88	2.38	1.25	#8	.19	.62			
FNYBUPB16A-XS	1.000	2.81	2.19	1.187	.38	3.25	2.38	2.88	1.75	#10	.22	1.24			
FNYBUPB20A-XS	1.250	3.63	2.81	1.500	.43	4.00	3.00	3.50	2.00	#10	.22	2.57			
FNYBUPB24A-XS	1.500	4.00	3.25	1.750	.50	4.75	3.50	4.12	2.50	1/4	.28	3.94			

Housing Material: Aluminum Alloy Black Anodized

<sup>(2)</sup>Two mounting holes as shown in view A-A for size .375

Self-Aligning Twin Pillow Blocks												
Part Number	Nom. Dia.	L2	73	Wt. Ib								
FNYBUTWN06A-XS	.375	2.75	2.25	.25								
FNYBUTWN08A-XS	.500	3.50	2.50	.40								
FNYBUTWN10A-XS	.625	4.00	3.00	1.00								
FNYBUTWN12A-XS	.750	4.50	3.50	1.24								
FNYBUTWN16A-XS	1.000	6.00	4.50	2.48								
FNYBUTWN20A-XS	1.250	7.50	5.50	5.14								
FNYBUTWN24A-XS	1.500	9.00	6.50	8.08								

Housing Material: Aluminum Alloy Black Anodized

Performance Note: For detailed explanations of FluoroNyliner Linear Guide Dynamic and Static Load Capacities, Frictional Characteristics, Wear Rates, Speeds, and Life Expectancy please contact Thomson Linear Guides Applications Engineering department.

Product Note: FluoroNyliner linear guides are shipped free of all lubricants. It is the responsibility of the product user to determine lubricant compatibility with the FluoroNyliner bearing material.

Product Options: FluoroNyliner linear guides are available with various inner race materials and platings to accommodate different environments.

Type ASB LinearRace Shaft End Support Block											Type SB LinearRace Shaft End Support Block										
Part	Nom.	L3	H3	H1	В	B3	(	G		Part	Nom.	L3	Hh	Hc	Bb	B3		G	Wt.		
Number	Dia.						Bolt	Hole	lb	Number	Dia.						Bolt	Hole	lb		
ASB-06-XS	.375	.56	1.00	.562	1.62	1.25	#6	.16	.08	SB-8-XS	.500	.63	1.62	1.000	2.00	1.50	#8	.19	.3		
ASB-08-XS	.500	.63	1.48	.875	2.00	1.50	#8	.19	.11	SB-10-XS	.625	.69	1.75	1.00	2.50	1.875	#10	.22	.4		
ASB-10-XS	.625	-	-	-	-	-	-	-	-	SB-12-XS	.750	.75	2.12	1.250	2.75	2.00	#10	.22	.5		
ASB-12-XS	.750	.75	1.95	1.125	2.50	2.00	#10	.22	.22	SB-16-XS	1.000	1.00	2.56	1.500	3.25	2.50	1/4	.28	1.0		
ASB-16-XS	1.000	1.00	2.48	1.375	3.25	2.50	<sup>1</sup> /4	.28	.44	SB-20-XS	1.250	1.13	3.00	1.750	4.00	3.00	<sup>5</sup> /16	.34	2.0		
ASB-24-XS	1.500	1.250	3.50	2.000	4.75	3.50	<sup>5</sup> /16	.34	1.16	SB-24-XS	1.500	1.25	3.50	2.000	4.75	3.50	<sup>5</sup> /16	.34	2.6		

End Support Material: Aluminum Alloy Black Anodized

Material: Iron

-B3

Bb