

► LINEAR MOUNT: PARALLEL MOUNT KIT

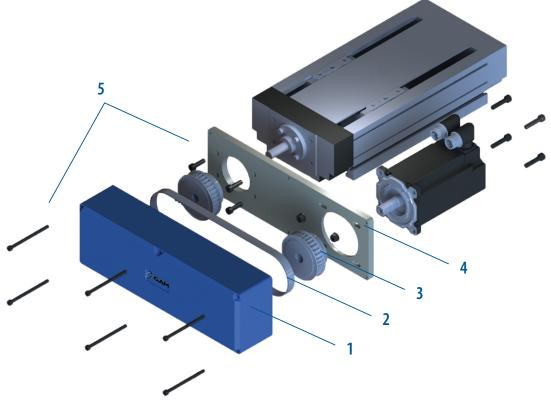
Parallel Mount Kit (PMK)

The latest addition to GAM's innovative linear mount product line is the new PMK (Parallel Mount Kit) series. The PMK can help save space and reduce the overall length of an actuator by bringing the motor parallel to the ball screw. Unlike similar products available on the market, the PMK was designed for flexibility enabling you to to connect any motor to any linear ball screw actuator.

Features

- 4 frame sizes
- · Easily mounted horizontally or vertically
- Torques up to 46Nm (407 in-lbs)





- I. Housing

 Machined aluminum and anodized
- 2. Belt

High torque rubber timing belt

3. Pulleys

Low inertia and custom machined

4. Adapter Flange

Designed specifically for any linear ball screw actuator and motor

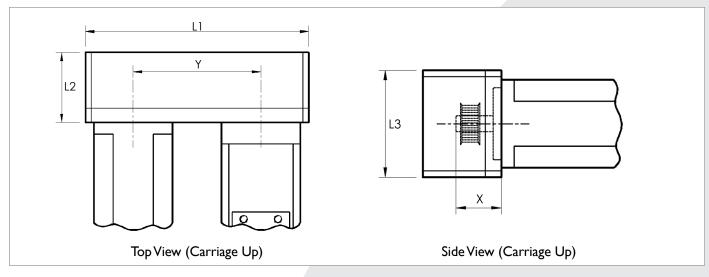
5. Hardware

All mounting hardware provided in kit



► LINEAR MOUNT: PARALLEL MOUNT KIT



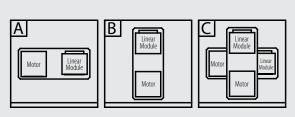


Size	Maximum Output Torque Nm (in-lbs)	Shaft Diameter Range mm (in)		X Maximum Shaft Length mm (in)	Y Center to Center mm (in)	Maximum Motor Bolt Circle mm (in)	L1 mm (in)	L2 mm (in)	L3 mm (in)	Maximum Speed rpm	Pulley Ratio	Recommended Belt Pull** N (lb)
31	2.4 (21.2)	5 (0.197)	14 (0.551)	55 (2.165)	126 (4.961)	75 (2.953)	215 (8.465)	66 (2.598)	76.2 (3.000)	6000	1:1	70 (15.7)
41	7 (62.0)	8 (0.315)	22 (0.866)	70 (2.756)	180 (7.087)	100 (3.937)	290 (11.417)	85 (3.346)	101.6 (4.000)	6000	1:1	332 (74.6)
51	23 (203.6)	10 (0.394)	25.4 (1.000)	80 (3.150)	248 (9.764)	130 (5.118)	390 (15.354)	98 (3.858)	127 (5.000)	6000	1:1	452 (101.6)
61	46 (407.1)	14 (0.551)	38.1 (1.500)	90 (3.543)	280 (11.024)	165 (6.496)	450 (17.716)	111 (4.370)	152.4 (6.000)	6000	1:1	764 (171.8)

Notice

TYPE CODES FOR PMK SERIES Example: PMK31C-1234 PMK Size 3 = 3"Frame **Series Number** 4 = 4" Frame Assigned by GAM after 5 = 5" Frame Initial Order 6 = 6" Frame Pulley Ratio/Orientation Pulley Torque Option A = 1:1 Horizontal B = 1:1 VerticalC = 1:1 Universal Sold & Serviced By:

Mounting Orientation Options



^{*}Universal Mounting Orientation "C" is standard unless unavailable.

^{*}The PMK adapter plate may not be flush with the bottom of the motor or actuator. If this an issue, please contact GAM.

^{**}Belt pull required to tension the pulley assembly may exceed radial load capacity of the actuator and must be considered when selecting a PMK. Contact GAM for a bearing support option.

^{*}Note: View is normal to input of PMK (Carriage up)