




Toll Free Phone (877) SERV098
Toll Free Fax (877) SERV099
www.electromate.com
sales@electromate.com



# **Mercury <sup>TM</sup> 1000 Analog Output Encoder Systems**For Customer Interpolation- Resolution to 0.078µm

Reflective Linear and Rotary Encoders



# Resolution Determined by Customer Electronics Linear: 20µm to 0.078µm Rotary: 2,500 to 4.2M CPR Accuracy Linear: ± 1µm available ± 3µm to ± 5µm standard Rotary: Up to ± 2.1 arc-sec Output Analog Sine/Cosine and Digital Index Window

The Mercury 1000 encoder system includes the sensor, double shielded cable, connector, and either a linear or rotary glass scale. Mercury's space-saving, integrated configuration gives OEM system designers a breakthrough in performance.

#### Imagine what you can do with this!

Reduce the cost and size of your system, and increase its performance all at once. MicroE Systems' Mercury 1000 kit encoders are smaller, higher performance, faster to install, and easier to use than any other encoder. Advanced features include SmartPrecision™ automatic offset and gain adjustments during set up to optimize accuracy. No manual adjustments are needed. The tiny sensor fits into very tight spaces, has broad alignment tolerances for fast and easy setup and works in both linear and rotary applications. The entire Mercury 1000 encoder system is EMI shielded for use in the toughest environments. With standard analog sine/cosine output, use your interpolation electronics to achieve the resolution required by your application.

#### Standard features

- Small sensor with ultra-low Z height; flush screw mounting
- Sensor is 8.4mm (H) x 12.7mm (W) x 20.6mm (L) and weighs 1.6q
- SmartPrecision automatic offset and gain set up
- Analog Sine/Cosine output and Index window
- Fundamental resolution: Linear 20μm; Rotary 2,500 16,384 CPR Interpolated resolution determined by customer electronics: Linear: 20μm - 0.078μm; rotary: 2,500 to 4.2M CPR
- Entire system is EMI shielded
- Bi-directional index signal
- Index mark at the center or end of the glass scale (linear)
- Alianment Tool enables fast set up (Required, see pg 2)

#### **Table of Contents**

System & Sensor pg 4

Scales pg 5-6

Ordering Information pg 6

#### Required accessories

• SmartPrecision Alignment Tool



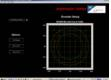
#### **Optional features**

 Glass scale length or diameter: Linear lengths from 5mm to 2m Rotary diameters from 12mm to 108mm



- Cable length of 0.5m, 1m, 2m or custom
- SmartPrecision Software for set up





# **System Configurations**

**Standard and Optional Equipment** 





Encoder Sensor Same for linear and rotary scales.

Controller Interface Cable
15 pin standard
D-sub connector with SmartPrecision™ automatic gain and offset adjustments.

#### M1000 Encoder System Standard Equipment





#### SmartPrecision™ Alignment Tool - SSAT 1000

Required for set up, the built-in LED indicators make alignment fast and easy, eliminating the need for an oscilloscope. In addition, The Alignment Tool automatically optimizes the M1000's gain and offset for increased accuracy with the push of a button.

The RS232 Interface Adapter provides power to the encoder and connections to a PC. This is included with the Alignment Tool.

#### **Optional Software**

#### SmartPrecision™ Software

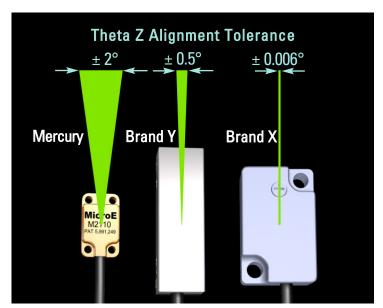


Optional software lets you view signal strength, Lissajous plots, position data and diagnostics.



# Broader Alignment Tolerances, www.electromate.com Increased Standoff Clearance, Smallest Sensor and More

Why Mercury Encoders Make It Easier To Design High Performance Into Your Equipment



# Eliminate the Frustration of Touchy Encoder Alignment

#### **Mercury Solves this Problem for Good**

Fussy alignment is no longer a concern. With Mercury's patented PurePrecision optics, advanced SmartPrecision electronics and LED alignment indicators, you can push the sensor against your reference surface, tighten the screws and you're finished. Try that with brand X or Y.

This performance is possible thanks to relaxed alignment tolerances, particularly in the theta Z axis. Mercury offers a  $\pm\,2^{\circ}$  sweet spot—that's a 300% improvement over the best competitive encoder. And that will result in dramatic savings in manufacturing costs.

No other commercially available encoder is easier to align, easier to use, or easier to integrate into your designs.

#### Alignment Tolerance Comparison\*\*

	<b>_</b>			
	Mercury*	Brand X	Brand Y	Mercury vs. Best Competitor
Z Standoff	± 0.15mm	± 0.1mm	± 0.1mm	Mercury is 50% better
Υ	± 0.20mm for linear ± 0.10mm for rotary ≥19mm dia.	± 0.1mm	unspecified	Mercury is 100% better
theta X	± 1.0°	unspecified	± 1.0°	
theta Y	± 2.0°	± 0.1°	± 1.0°	Mercury is 100% better
theta Z	± 2.0°	± 0.006°	± 0.5°	Mercury is 300% better

<sup>\*</sup>Measured at a constant temperature for one axis at a time with all other axes at their ideal positions.

#### **Mercury Can Reduce System Size and Cost**


Mercury's sensor height is 44% shorter than competitive encoders, making it easy to fit into your design. This reduction can also cut total system weight and cost by allowing the use of smaller motors and stages. Safe system operation is also enhanced thanks to Mercury's generous standoff clearance— 200% greater than other encoders. And its standoff tolerance is 50% greater than the best alternative.

This significantly relaxes mechanical system tolerances, while reducing system costs.

#### Mechanical Dimension Comparison\*\*

	Mercury	Brand X	Brand Y	Mercury vs. Best Competitor
Sensor Z height	8.4mm	23mm	15mm	44% better
Standoff clearance	2.4mm	0.5mm	0.8mm	200% better
Standoff tolerance	± 0.15mm	± 0.1mm	± 0.1mm	50% better
System height	11.7mm	28.5mm	15.8mm	26% better

<sup>\*\*</sup>Based on published specifications



<sup>\*</sup> Dimensions shown illustrate encoder system standoff clearance; see Mercury Encoder Interface Drawings for correct design reference surfaces.

<sup>\*\*</sup>Based on published specifications

# **System Specifications**

**System** 

Oysteili	
Grating Period	20μm
Signal Period	20µm
System Resolution	Fundamental resolution: Linear 20µm; Rotary 2500 - 16,384 CPR
	Interpolated resolution determined by customer electronics:
	Linear: 20µm - 0.078µm; rotary: 2,500 to 4.2M CPR
Linear Accuracy*	Better than ±1µm available; contact MicroE
	Better than ±3µm up to 130mm, ±5µm from 155mm to 1m,
	±5μm per meter from 1m to 2m

\*Maximum peak to peak error over the specified movement when compared to a NIST-traceable laser interferometer standard, used at room temperature and with MicroE interpolation electronics.

otaliaara, acca at recili temperatare ana vitar interes meneralian erecarentes.						
Rotary Accuracy*	Scale O.D.	Microradians	Arc-Seconds			
	12.00mm	±100	±21			
	19.05mm	±63	±13			
	31.75mm	±38	±7.8			
	57.15mm	±19	±3.9			
	107.95mm	±10	±2.1			

<sup>\*</sup>Based on ideal scale mounting concentricity

#### **Sensor Size**

W:	12.70mm	0.500"	
L:	20.57mm	0.810"	
H:	8.38mm	0.330"	

#### **Operating and Electrical Specifications**

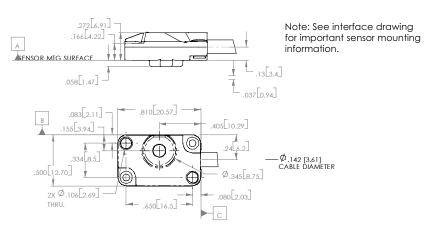
Power Supply	5VDC ±5% @ 60mA
Temperature	
Operating:	0 to 70°C
Storage:	-20 to 70°C
Humidity:	10 - 90% RH non-condensing
EMI:	Entire system is EMI/RFI protected
Shock:	1500G 0.5ms half sine (Sensor)
Sensor Weight:	2.7g (Sensor without cable)
Cable:	Double Shield. Diameter: 3.6mm (0.142")
	Flex Life: 20 x 10 <sup>6</sup> cycles @ 20mm bending radius

Maximum Speed

	<ul> <li>Scale Length/Diameter</li> </ul>	Maximum Speed*		
Linear	All Lengths	7200mm/s		
Rotary	0.75"	8640 RPM		
-	1.25"	5272 RPM		
	2.25"	2637 RPM		
	4.25"	1318 RPM		

<sup>\*</sup>Assumes customer electronics have adequate bandwidth

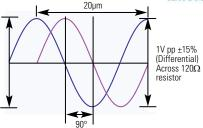
#### **Mechanical Information - Sensor and Connector**



# Sold & Serviced By: ELECTROMATE

#### Analog Output Pins 7,8,14 and 15

Toll Free Phone (877) SERV098 Toll Free Fax (877) SERV099 www.electromate.com sales@electromate.com

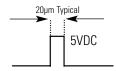


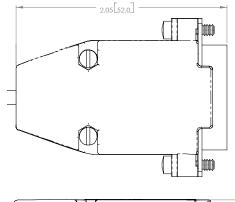
#### **Mercury 1000 Outputs**

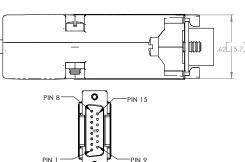
#### 15-pin Standard Male D-sub connector

PIN	FUNCTION
1	Index Window-
2	Index Window+
2 3 4 5 6 7 8	Reserved - do not connect
4	Reserved - do not connect
5	Reserved - do not connect
6	Reserved - do not connect
7	Cosine+
8	Sine+
9	Reserved - do not connect
10	Reserved - do not connect
11	Reserved - do not connect
12	+5VDC
13	Ground
14	Cosine-
15	Sine -

#### Index Window Pin 2







# **Scale Specifications**

#### **Standard and Customized Scales**



MicroE Systems offers a wide array of chrome on glass scales for the highest accuracy and best thermal stability. Easy to install, standard linear and rotary scales meet most application requirements. Customized linear, rotary, and rotary segment scales are available where needed. All scales include an optical index. Mercury's glass scales save time by eliminating motion system calibrations or linearity corrections required by other encoders, and provide better thermal stability than metal tape scales.

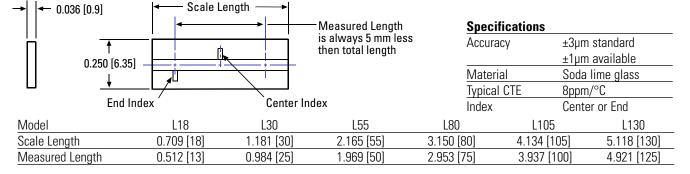
#### **Options include:**

- Standard linear: 18mm 2m
- Standard rotary: 12mm 107.95mm diameter, with or without hubs
- Custom linear\*: special lengths, widths, thickness, index mark locations and special low CTE materials
- Custom rotary\*: special ID's, OD's (up to 304.8mm), index mark outside the main track and special low CTE materials
- Mounting of hubs for rotary scales: MicroE Systems can mount and align standard, custom, or customer-supplied hubs
- Rotary segments\*: any angle range; wide range of radius values

#### Standard Short Linear Scales

#### 130mm and Shorter

Key: inches[mm]

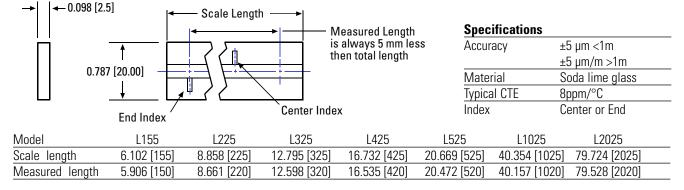


Custom scales available

#### Standard Long Linear Scales

#### 155mm and Longer

Key: inches[mm]



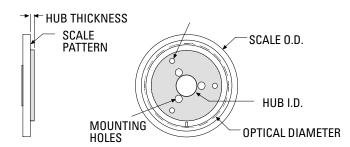
Custom scales available

<sup>\*</sup>Custom scales or rotary segments are available in OEM quantities. Contact your local MicroE Systems sales office.

#### Standard Rotary Scales



Toll Free Phone (877) SERV098 Toll Free Fax (877) SERV099 www.electromate.com sales@electromate.com



Specifications	
Material	Soda lime glass
Typical CTE	8ppm/°C

Key: inches[mm]

Model No.	Scale Outer Diameter	Scale Inner Diameter	Optical Diameter	Hub Inner Diameter +.0005/-0.0000	Hub Thickness	Fundamental CPR
R1206	0.472 [12.00]	0.250 [6.35]	0.413 [10.50]	0.1253 [3.18]	0.040 [1.02]	1650
R1910	0.750 [19.05]	0.375 [9.52]	0.627 [15.92]	0.1253 [3.183]	0.040 [1.02]	2500
R3213	1.250 [31.75]	0.500 [12.70]	1.027 [26.08]	0.2503 [6.358]	0.050 [1.27]	4096
R5725	2.250 [57.15]	1.000 [25.40]	2.053 [52.15]	0.5003 [12.708]	0.060 [1.52]	8192
R10851	4.250 [107.95]	2.000 [50.80]	4.106 [104.30]	1.0003 [25.408]	0.080 [2.03]	16384

Custom scales available

### **How to Order Mercury 1000 Encoder Systems**

To specify your Mercury encoder with the desired scale, cable length and software, consult the chart below to create the correct part number for your order. Call MicroE Systems' Rapid Customer Response team for more information [508] 903-5000.

Example (Linear Encoder): M1000-M05-L55-C1 Example (Rotary Encoder): M1000-M10-R1910-HA

Cable Length -Scale Model Scale Mounting M05 = 0.5 mLxxx or Rxxxx For linear scales: M10 = 1.0 mT = Tape mounting M20 = 2.0 mC1 = 3 scale clamps\* C2 = 10 scale clamps\*\* Hubs for Rotary Scales: NH = Without Hub HE = for R1206 \* 3 clamps for linear scales up to 130mm HA = for R1910 \*\* 10 clamps for linear scales 155mm or longer HB = for R3213HC = for R5725 HD = for R10851

#### **How to Order SmartPrecision Alignment**

Required for M1000 setup

Example: Alignment Tool for Mercury 1000 encoder, 120 VAC = SSAT1000-120

<u>SSAT1000</u> – <u>Voltage</u>

120 = 120 VAC, 60Hz US Std. 2-prong plug 220 = 220 VAC, 50Hz European Std. 2-prong plug

#### **How to Order SmartPrecision Software**

Optional for SSAT1000 Alignment Tool

SmartPrecision Software

SSWA-AT = SmartPrecision software on CD



All Specifications are subject to change. All data is accurate to the best of our knowledge. MicroE Systems is not responsible for errors.